
MACKAY



MEMBERSHIP STATISTICS MID SEASON REPORT 24-25



ACTIVE MEMBERSHIP



10% Increase



192

TOTAL MEMBERSHIP



8% Decrease



58

JUNIOR MEMBERSHIP



5% Decrease

The primary objective of providing you with your membership statistics is to drive key strategies that will ensure that your club membership is sustainable for the future. Total Club Membership is presented to highlight the latent active membership potential, particularly in the 5-13 Junior Activities and Associates categories.

Sustainability

Surf Clubs sustain their Active Membership from multiple streams:

- · Schools Programs
- Junior Activities U14's
- Associates Parents/ guardians of nippers (Family Participation Program can assist encourage family members to get involved)
- General Public Bronze courses

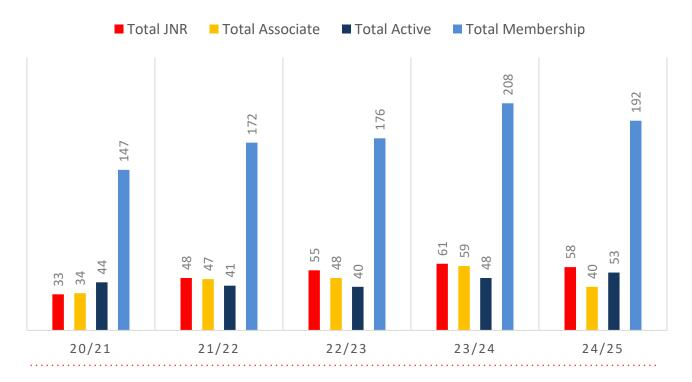
Approx. 60-85% of all Active Members in surf clubs are generated directly or indirectly from Junior Activities.

Note:

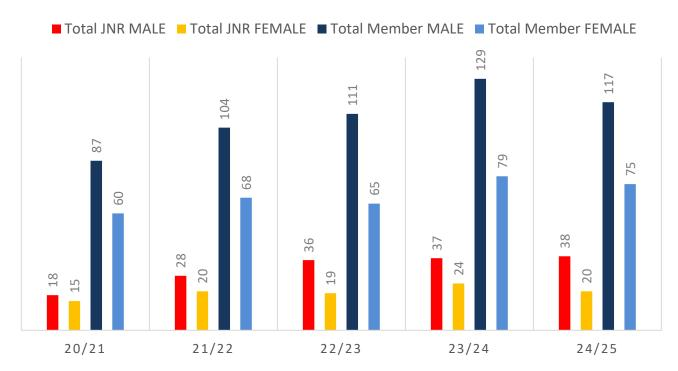
- Club Membership Statistics are delivered twice each season in January and May
- Numbers in this report are generated directly from Surfguard;
- Active members are taken from the following demographics 13-15 Cadets, 15-18 Youth, Active 18+, Award and Active Reserve members.

5 YEAR TREND ANALYSIS

MEMBERSHIP TOTALS



GENDER BREAKDOWN



MEMBERSHIP RETENTION



BRAND NEW MEMBERS



64%

MEMBERSHIP RETENTION



72

MEMBERS LOST FROM THE ORGANISATION

Mackay 24/25 Mid-Season														
	2023/24	Retained from previous week		Transfers between Club Categories	Transferred out of the club		Left the organisation		Brand new members		Transfers In from other clubs		2024/25	
Probationary	2	0	0%	J	0	0%	2	100%	1	50%	0	0%	2	0%
Nipper Parent	0	0			0		0		5		1		7	
Junior Activities	61	40	66%	5	0	0%	21	34%	21	34%	2	3%	58	-5%
Cadet Member (13-15 years)	8	4	50%		0	0%	4	50%	2	25%	1	13%	12	50%
Active (15-18 yrs)	9	4	44%	4	0	0%	5	56%	6	67%	0	0%	6	-33%
Active (18yrs and over)	23	21	91%		0	0%	2	9%	3	13%	0	0%	31	35%
Award Member	7	5	71%	2	0	0%	2	29%	0	0%	0	0%	3	-57%
Reserve Active	1	1	100%		0	0%	0	0%	0	0%	0	0%	1	0%
Long Service	8	7	88%		0	0%	1	13%	1	13%	0	0%	8	0%
Past Active	1	1	100%		0	0%	0	0%	0	0%	0	0%	1	0%
Associate	59	31	53%	4	1	2%	27	46%	12	20%	1	2%	40	-32%
Life Member	22	19	86%		1	5%	2	9%	1	5%	0	0%	20	-9%
General	2	1	50%		0	0%	1	50%	1	50%	0	0%	2	0%
Honorary	3	0	0%		0	0%	3	100%	0	0%	0	0%	0	- 100%
Non Member Participant	0	0			0		0		0		0		0	
Leave / Restricted	2	0	0%		0	0%	2	100%	0	0%	0	0%	1	-50%
Total Active	48	35	73%	_	0	0%	13	27%	11	23%	1	2%	53	10%
Total	208	134	64%		2	1%	72	35%	53	25%	5	2%	192	-8%

^{**} Total Active = Cadet Member (13-15 years), Active (15-18), Active (18yrs and over), Award Member, Reserve Active

MEMBERSHIP RETENTION

Mackay 24/25 Mid-Season											
Active Members	2023/24	Reta	ined	Left	SLS	Recr	2024/25				
	No.	No.	%	No.	%	No.	%	No.			
13-15 Years	8	4	50%	4	50%	3	38%	12			
16-18 Years	9	3	33%	6	67%	5	56%	7			
19-25 Years	4	4	100%	0	0%	0	0%	6			
26-35 Years	0	0		0		1		1			
36-50 Years	21	18	86%	3	14%	1	5%	19			
51-70 Years	6	6	100%	0	0%	1	17%	8			
70+ Years	0	0		0		0		0			
Total	48	35	73%	13	27%	11	23%	53			

.....

Mackay 24/25 Mid-Season										
Age Group	2023/24	Reta	ined	Left	SLS	Recr	2024/25			
Under 6	4					5		5		
Under 7	7	3	75%	1	25%	3	75%	6		
Under 8	9	5	71%	2	29%	1	14%	6		
Under 9	8	8	89%	1	11%	2	22%	10		
Under 10	4	5	63%	3	38%	2	25%	7		
Under 11	11	1	25%	3	75%	5	125%	6		
Under 12	5	6	55%	5	45%	2	18%	9		
Under 13	6	2	40%	3	60%	0	0%	2		
Under 14	7	6	100%	0	0%	1	17%	7		
Transitioned From JA		4	57%							