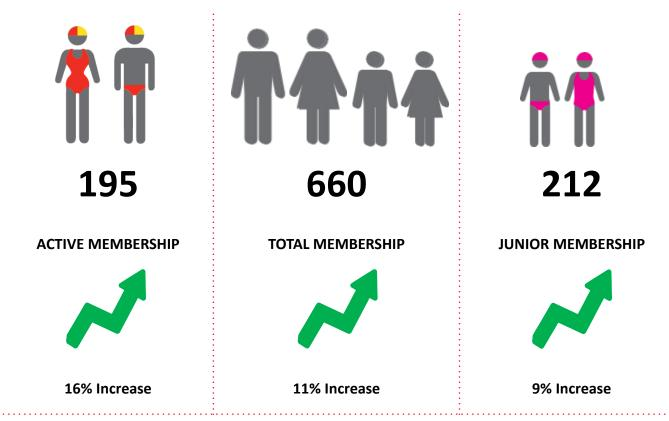
KAWANA WATERS



MEMBERSHIP STATISTICS MID SEASON REPORT 24/25



The primary objective of providing you with your membership statistics is to drive key strategies that will ensure that your club membership is sustainable for the future. Total Club Membership is presented to highlight the latent active membership potential, particularly in the 5-13 Junior Activities and Associates categories.

Sustainability

Surf Clubs sustain their Active Membership from multiple streams:

- · Schools Programs
- Junior Activities U14's
- Associates Parents/ guardians of nippers (Family Participation Program can assist encourage family members to get involved)
- General Public Bronze courses

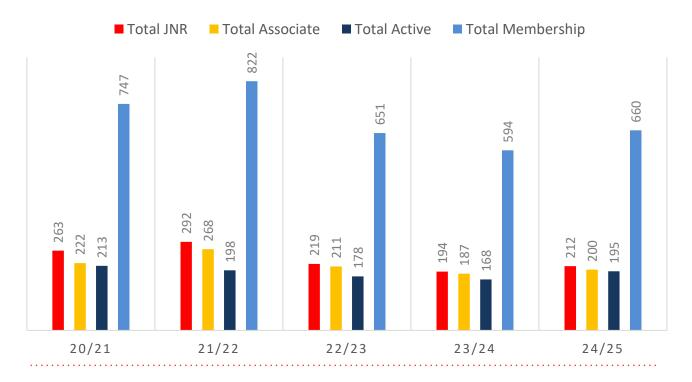
Approx. 60-85% of all Active Members in surf clubs are generated directly or indirectly from Junior Activities.

Note:

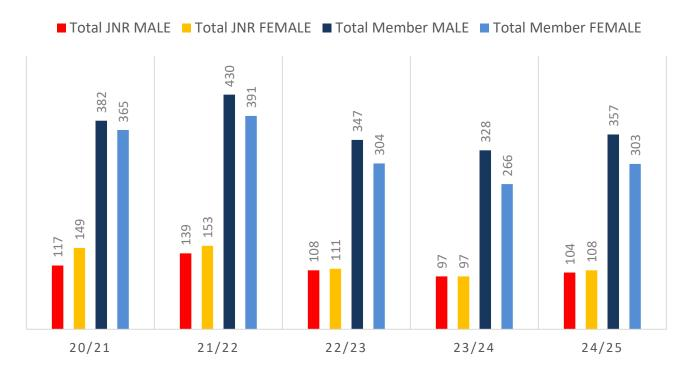
- Club Membership Statistics are delivered twice each season in May and January;
- Numbers in this report are generated directly from Surfguard;
- Active members are taken from the following demographics 13-15 Cadets, 15-18 Youth, Active 18+, Award and Active Reserve members.

5 YEAR TREND ANALYSIS

MEMBERSHIP TOTALS



GENDER BREAKDOWN



MEMBERSHIP RETENTION



BRAND NEW MEMBERS



73%

MEMBERSHIP RETENTION



140

MEMBERS LOST FROM THE ORGANISATION

	2023/24	Retained from previous week		Transfers between Club Categories	Transferred out of the club		-Season Left the organisation		Brand new members		Transfers In from other clubs		2024/25	
Probationary	0	0			0		0		5		0		6	
Nipper Parent	0	0			0		0		0		2		3	
Junior Activities	194	142	73%	23	7	4%	45	23%	86	44%	7	4%	212	9%
Cadet Member (13- 15 years)	12	6	50%		0	0%	6	50%	1	8%	0	0%	27	125%
Active (15-18 yrs)	19	12	63%		1	5%	6	32%	3	16%	2	11%	18	-5%
Active (18yrs and over)	126	107	85%		1	1%	18	14%	16	13%	9	7%	140	11%
Award Member	11	9	82%		0	0%	2	18%	1	9%	0	0%	10	-9%
Reserve Active	0	0			0		0		0		0		0	
Long Service	16	14	88%		0	0%	2	13%	2	13%	1	6%	17	6%
Past Active	0	0			0		0		0		0		0	
Associate	187	119	64%	6	11	6%	57	30%	86	46%	1	1%	200	7%
Life Member	21	21	100%		0	0%	0	0%	0	0%	0	0%	21	0%
General	1	1	100%	1	0	0%	0	0%	0	0%	0	0%	0	- 100%
Honorary	0	0			0		0		0		0		0	
Non Member Participant	0	0			0		0		0		0		0	
Leave / Restricted	7	3	43%	1	0	0%	4	57%	1	14%	3	43%	6	-14%
Total Active	168	134	80%		2	1%	32	19%	21	13%	11	7%	195	16%
Total	594	434	73%		20	3%	140	24%	201	34%	25	4%	660	11%
** Total Active = Cadet Member (13-15 years), Active (15-18), Active (18yrs and over), Award Member, Reserve Active														

MEMBERSHIP RETENTION

Kawana Waters 24/25 Mid-Season											
Active Members	2023/24	Reta	ined	Left	SLS	Recr	2024/25				
	No.	No.	%	No.	%	No.	%	No.			
13-15 Years	13	7	54%	6	46%	1	8%	27			
16-18 Years	18	11	61%	6	33%	3	17%	18			
19-25 Years	21	17	81%	4	19%	1	5%	22			
26-35 Years	13	7	54%	6	46%	3	23%	11			
36-50 Years	63	58	92%	4	6%	10	16%	74			
51-70 Years	34	28	82%	6	18%	3	9%	37			
70+ Years	6	6	100%	0	0%	0	0%	6			
Total	168	134	80%	32	19%	21	13%	195			

.......

Kawana Waters 24/25 Mid-Season											
Age Group	2023/24	Reta	ined	Left	SLS	Recr	2024/25				
Under 6	15					26		26			
Under 7	26	14	93%	1	7%	20	133%	36			
Under 8	37	19	73%	4	15%	13	50%	34			
Under 9	21	25	68%	10	27%	7	19%	32			
Under 10	21	16	76%	5	24%	8	38%	25			
Under 11	29	13	62%	7	33%	3	14%	18			
Under 12	13	23	79%	6	21%	5	17%	28			
Under 13	20	8	62%	4	31%	2	15%	10			
Under 14	12	15	75%	5	25%	2	10%	2			
Transitioned From JA		9	75%								