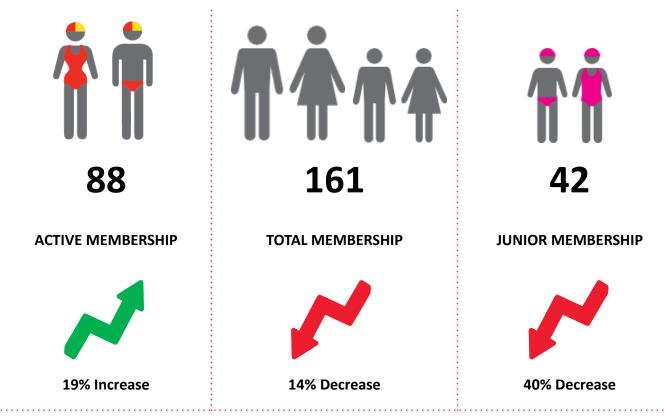
FORREST BEACH



MEMBERSHIP STATISTICS MID SEASON REPORT 24/25



The primary objective of providing you with your membership statistics is to drive key strategies that will ensure that your club membership is sustainable for the future. Total Club Membership is presented to highlight the latent active membership potential, particularly in the 5-13 Junior Activities and Associates categories.

Sustainability

Surf Clubs sustain their Active Membership from multiple streams:

- · Schools Programs
- Junior Activities U14's
- Associates Parents/ guardians of nippers (Family Participation Program can assist encourage family members to get involved)
- General Public Bronze courses

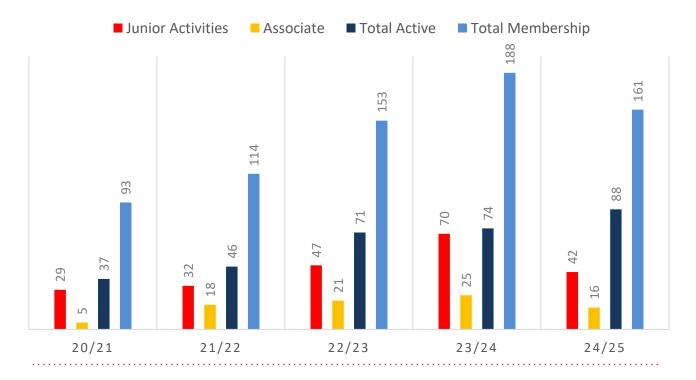
Approx. 60-85% of all Active Members in surf clubs are generated directly or indirectly from Junior Activities.

Note:

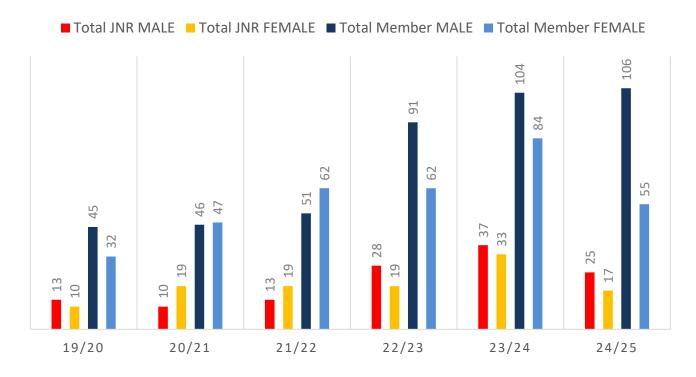
- Club Membership Statistics are delivered twice each season in January and May
- Numbers in this report are generated directly from Surfguard;
- Active members are taken from the following demographics 13-15 Cadets, 15-18 Youth, Active 18+, Award and Active Reserve members.

5-YEAR TREND ANALYSIS

MEMBERSHIP TOTALS



GENDER BREAKDOWN



MEMBERSHIP RETENTION



BRAND NEW MEMBERS



60%

MEMBERSHIP RETENTION



76

MEMBERS LOST FROM THE ORGANISATION

| Forrest Beach 24/25 Mid-Season | | | | | | | | | | | | | | |
|--------------------------------|---------|--------------------------------------|------|--|-----------------------------|----|-----------------------|-----|----------------------|-----|-------------------------------|----|---------|------|
| | 2023/24 | Retained from previous week | | Transfers between Club Categories | Transferred out of the club | | Left the organisation | | Brand new members | | Transfers In from other clubs | | 2024/25 | |
| Probationary | 0 | 0 | | | 0 | | 0 | | 0 | | 0 | | 0 | |
| Nipper Parent | 0 | 0 | | | 0 | | 0 | | 0 | | 0 | | 0 | |
| Junior Activities | 70 | 32 | 46% | 12 | 0 | 0% | 38 | 54% | 22 | 31% | 0 | 0% | 42 | -40% |
| Cadet Member (13-15 years) | 14 | 9 | 64% | | 0 | 0% | 5 | 36% | 9 | 64% | 0 | 0% | 22 | 57% |
| Active (15-18 yrs) | 17 | 11 | 65% | | 0 | 0% | 6 | 35% | 11 | 65% | 0 | 0% | 30 | 76% |
| Active (18yrs and over) | 43 | 33 | 77% | | 0 | 0% | 10 | 23% | 1 | 2% | 0 | 0% | 36 | -16% |
| Award Member | 0 | 0 | | | 0 | | 0 | | 0 | | 0 | | 0 | |
| Reserve Active | 0 | 0 | | | 0 | | 0 | | 0 | | 0 | | 0 | |
| Long Service | 0 | 0 | | | 0 | | 0 | | 0 | | 0 | | 0 | |
| Past Active | 0 | 0 | | | 0 | | 0 | | 0 | | 0 | | 0 | |
| Associate | 25 | 11 | 44% | 1 | 0 | 0% | 14 | 56% | 6 | 24% | 0 | 0% | 16 | -36% |
| Life Member | 13 | 13 | 100% | | 0 | 0% | 0 | 0% | 0 | 0% | 0 | 0% | 13 | 0% |
| General | 0 | 0 | | | 0 | | 0 | | 0 | | 0 | | 0 | |
| Honorary | 0 | 0 | | | 0 | | 0 | | 0 | | 0 | | 0 | |
| Non Member Participant | 0 | 0 | | | 0 | | 0 | | 0 | | 0 | | 0 | |
| Leave / Restricted | 6 | 3 | 50% | 1 | 0 | 0% | 3 | 50% | 0 | 0% | 0 | 0% | 2 | -67% |
| Total Active | 74 | 53 | 72% | | 0 | 0% | 21 | 28% | 21 | 28% | 0 | 0% | 88 | 19% |
| Total | 188 | 112 | 60% | | 0 | 0% | 76 | 40% | 49 | 26% | 0 | 0% | 161 | -14% |

^{**} Total Active = Cadet Member (13-15 years), Active (15-18), Active (18yrs and over), Award Member, Reserve Active

MEMBERSHIP RETENTION

| Forrest Beach 24/25 Mid-Season | | | | | | | | | | | |
|--------------------------------|---------|------|------|------|-------|------|---------|-----|--|--|--|
| Active Members | 2023/24 | Reta | ined | Left | : SLS | Recr | 2024/25 | | | | |
| | No. | No. | % | No. | % | No. | % | No. | | | |
| 13-15 Years | 16 | 11 | 69% | 5 | 31% | 13 | 81% | 27 | | | |
| 16-18 Years | 16 | 9 | 56% | 7 | 44% | 7 | 44% | 25 | | | |
| 19-25 Years | 2 | 2 | 100% | 0 | 0% | 0 | 0% | 4 | | | |
| 26-35 Years | 10 | 8 | 80% | 2 | 20% | 0 | 0% | 6 | | | |
| 36-50 Years | 23 | 16 | 70% | 7 | 30% | 0 | 0% | 18 | | | |
| 51-70 Years | 7 | 7 | 100% | 0 | 0% | 1 | 14% | 8 | | | |
| 70+ Years | 0 | 0 | | 0 | | 0 | | 0 | | | |
| Total | 74 | 53 | 72% | 21 | 28% | 21 | 28% | 88 | | | |

.....

| Forrest Beach 24/25 Mid-Season | | | | | | | | | | |
|--------------------------------|---------|----------|-----|------|------|------|---------|----|--|--|
| Age Group | 2023/24 | Retained | | Left | SLS | Recr | 2024/25 | | | |
| Under 6 | 7 | | | | | 4 | | 5 | | |
| Under 7 | 4 | 3 | 43% | 4 | 57% | 3 | 43% | 5 | | |
| Under 8 | 13 | 2 | 50% | 2 | 50% | 2 | 50% | 4 | | |
| Under 9 | 8 | 4 | 31% | 9 | 69% | 1 | 8% | 5 | | |
| Under 10 | 2 | 3 | 38% | 5 | 63% | 1 | 13% | 4 | | |
| Under 11 | 5 | 0 | 0% | 2 | 100% | 1 | 50% | 1 | | |
| Under 12 | 5 | 1 | 20% | 4 | 80% | 0 | 0% | 1 | | |
| Under 13 | 14 | 3 | 60% | 2 | 40% | 7 | 140% | 10 | | |
| Under 14 | 12 | 9 | 64% | 5 | 36% | 3 | 21% | 7 | | |
| Transitioned From JA | | 7 | 58% | | | | | | | |