

Note:

Numbers in this report are generated directly from Surfguard;

Active members are taken from the following demographics 13-15 Cadets, 15-18 Youth, Active 18+, Award and Active Reserve members.

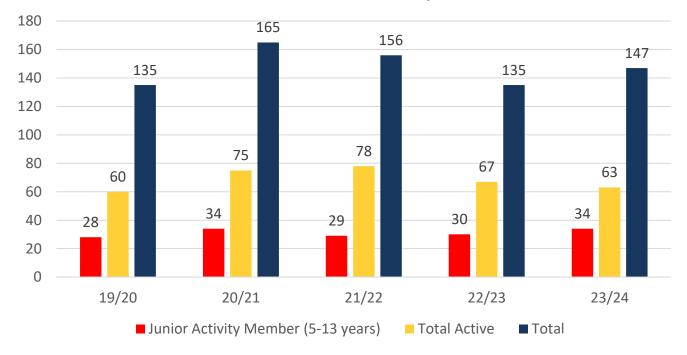
# TOTAL MEMBERSHIP

#### MEMBERSHIP 2019-24

	19/20	20/21	21/22	22/23	23/24
	Total	Total	Total	Total	Total
Probationary	0	0	4	3	0
Junior Activity Member (5-13 years)	28	34	29	30	34
Cadet Member (13-15 years)	14	4	11	7	4
Active Junior (15-18 years)	8	22	18	12	10
Active Senior (18years and over)	31	42	42	39	40
Award Member	7	7	7	9	9
Reserve Active	0	0	0	0	0
Long Service	0	0	0	0	0
Past Active	1	1	1	1	1
Associate	32	37	30	21	24
Life Member	14	14	14	13	15
General	0	4	0	0	0
Honorary	0	0	0	0	0
Non Member Participants	0	0	0	0	0
Leave / Restricted	0	0	0	0	10
Total Active	60	75	78	67	63
Total	135	165	156	135	147

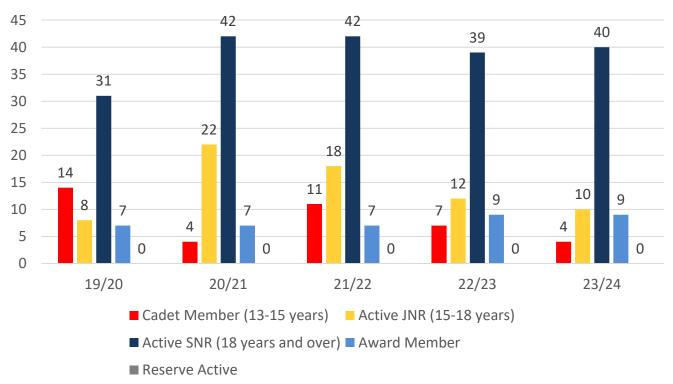
	19/20	20/21	21/22	22/23	23/24
	Total	Total	Total	Total	Total
Under 6	0	5	2	3	4
Under 7	3	3	5	3	4
Under 8	2	5	6	4	5
Under 9	3	2	4	6	4
Under 10	3	4	1	4	7
Under 11	2	3	3	1	4
Under 12	5	2	4	4	0
Under 13	6	3	2	3	5
Under 14	3	7	4	2	1
Junior Activities Total	27	34	31	30	34

## **5 YEAR TREND ANALYSIS**



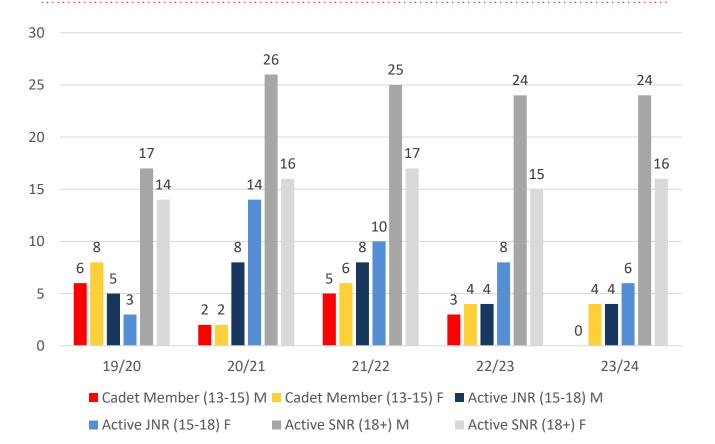
#### **Total Membership**

Active Membership

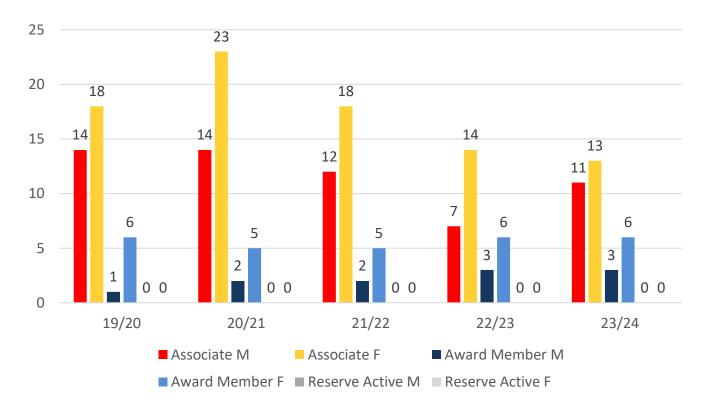


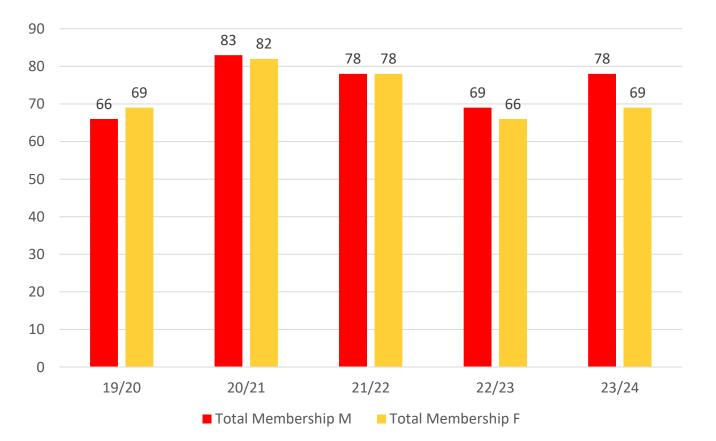
### **5 YEAR GENDER COMPARISON**





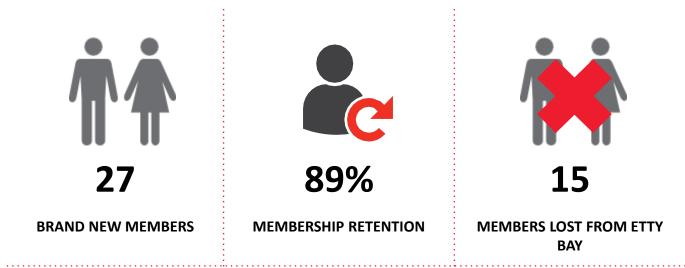
### **5 YEAR GENDER COMPARISON**





#### **MEMBERSHIP RETENTION**

•



Season   Categories   Cut   P   Clus	ETTY BAY 2023/24														
Probationary   3   2   67%   2   0   0%   1   33%   0   0%   0   0%   1   100		-	from previous		Transfers between Club	out of the						from other		2023/24 Membership	
Probationary   Image: Marce Market			No.	%		No.	%	No.	%	No.	%	No.	%	No.	%
Cadet Member (13-15 years) 7 7 100% 3 0 0% 0% 0% 0%	Probationary	3	2	67%	2	0	0%	1	33%	0	0%	0	0%	0	- 100%
years) 7 100% 3 0 0% 10 -17%   Active (18yrs and over) 39 37 95% 0 0% 2 5% 2 5% 0 0% 40 3%   Award Member 9 7 78% 0 0% 2 22% 1 11% 0 0% 40 3%   Award Member 9 7 78% 0 0% 2 22% 1 11% 0 0% 0 0% 0 0% 0 0% 0 0% 0 0% 0 0% 0 0% 0% 0% 0% 0% 0% 0% 0% </td <td>Junior Activities</td> <td>30</td> <td>26</td> <td>87%</td> <td>2</td> <td>0</td> <td>0%</td> <td>4</td> <td>13%</td> <td>10</td> <td>33%</td> <td>0</td> <td>0%</td> <td>34</td> <td>13%</td>	Junior Activities	30	26	87%	2	0	0%	4	13%	10	33%	0	0%	34	13%
Active (18yrs and over) 39 37 95% 0 0% 2 5% 2 5% 0 0% 40 3%   Award Member 9 7 78% 0 0% 2 22% 1 11% 0 0% 9 0%   Reserve Active 0 0 0 0 0 0 0 0 0 0 0 0 0 0% 9 0%   Long Service 0	Cadet Member (13-15 years)		7	100%	3	0	0%	0	0%	0	0%	0	0%	4	-43%
39 37 95% 0 0% 2 5% 2 5% 0 0% 40 3%   Award Member 9 7 78% 0 0% 2 22% 1 11% 0 0% 9 0%   Reserve Active 0 0 0 0 0 0 0 0 0 0 0 0 0% 9 0%   Long Service 0% 0 0% 0 0% 0 0% 0 0% 0 0% 0 0% 0 0% 0 0% 0 0% 0 0% 0% 0 0% 0 0% 0% 0% 0% 0% 0% 0% 0% 0% 0% 0% 0% 0% 0% 0% 0% 0%<	Active (15-18 yrs)	12	10	83%		0	0%	2	17%	0	0%	0	0%	10	-17%
Reserve Active   0		39	37	95%		0	0%	2	5%	2	5%	0	0%	40	3%
Long Service 0 <t< td=""><td>Award Member</td><td>9</td><td>7</td><td>78%</td><td></td><td>0</td><td>0%</td><td>2</td><td>22%</td><td>1</td><td>11%</td><td>0</td><td>0%</td><td>9</td><td>0%</td></t<>	Award Member	9	7	78%		0	0%	2	22%	1	11%	0	0%	9	0%
Past Active 1 100% 0 0% 0 0% 0 0% 0 0% 1 0%   Associate 21 17 81% 7 0 0% 4 19% 14 67% 0 0% 24 14%   Life Member 13 13 100% 0 0% 0 0% 0 0% 0 0% 15 15%   General 0 0 0 0% 0 0% 0 0% 0 0% 0 0% 15% 15%   General 0 0 0 0% 0 0% 0 0% 0 0% 0 0% 15% 15%   Monorary 0<	<b>Reserve Active</b>	0	0			0		0		0		0		0	
Associate 21 17 81% 7 0 0% 4 19% 14 67% 0 0% 24 14%   Life Member 13 13 100% 0 0% 0 0% 0 0% 0 0% 0 0% 0 0% 0 0% 0 0% 14 67% 0 0% 24 14%   Life Member 13 13 100% 0 0% 0 0% 0 0% 0 0% 0 0% 15 15%   General 0	Long Service	0	0			0		0		0		0		0	
Life Member 13 100% 0 0% 0 0% 0 0% 0 0% 0 0% 0 0% 0 0% 0 0% 0 0% 0 0% 0 0% 0 0% 0 0% 0 0% 0 0% 0 0% 0 0% 0 0% 15 15%   General 0	Past Active	1	1	100%		0	0%	0	0%	0	0%	0	0%	1	0%
General 0 0 0 0 0 0 0 0 0   Honorary 0	Associate	21	17	81%	7	0	0%	4	19%	14	67%	0	0%	24	14%
Honorary   0<	Life Member	13	13	100%		0	0%	0	0%	0	0%	0	0%	15	15%
Non Member Participant   0   10   10     Leave / Restricted   0   0   0   0   0   0   0   10	General	0	0			0		0		0		0		0	
Participant   0   10   10     Total Active   67   61   91%   0   0%   6   9%   3   4%   0   63   -6%	Honorary	0	0			0		0		0		0		0	
Total Active   67   61   91%   0   0%   6   9%   3   4%   0   63   -6%			0			0		0		0		0		0	
	Leave / Restricted	0	0			0		0		0		0		10	
Total   135   120   89%   0   0%   15   11%   27   20%   0   147   9%	Total Active	67	61	91%		0	0%	6	9%	3	4%	0		63	-6%
	Total	135	120	89%		0	0%	15	11%	27	20%	0		147	9%

### **MEMBERSHIP RETENTION**

	ETTY BAY 2023/24											
Active Members	2022/23	Reta	ined	Left	SLS	Recr	2023/24					
	No.	No.	%	No.	%	No.	%	No.				
13-15 Years	7	7	100%	0	0%	0	0%	4				
16-18 Years	15	12	80%	3	20%	0	0%	10				
19-25 Years	5	5	100%	0	0%	0	0%	5				
26-35 Years	2	2	100%	0	0%	2	100%	6				
36-50 Years	20	18	90%	2	10%	1	5%	18				
51-70 Years	18	17	94%	1	6%	0	0%	20				
70+ Years	0	0		0		0		0				
Total	67	61	91%	6	9%	3	4%	63				

ETTY BAY 2023/24											
Age Group	2022/23	Reta	ined	Left	SLS	Recr	2023/24				
Under 6	3					4		4			
Under 7	3	3	100%	0	0%	1	33%	4			
Under 8	4	2	67%	1	33%	3	100%	5			
Under 9	6	4	100%	0	0%	0	0%	4			
Under 10	4	6	100%	0	0%	1	17%	7			
Under 11	1	4	100%	0	0%	0	0%	4			
Under 12	4	0	0%	1	100%	0	0%	0			
Under 13	3	4	100%	0	0%	1	25%	5			
Under 14	2	1	33%	2	67%	0	0%	1			
Transitioned From JA		2	100%								

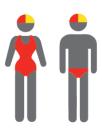
#### **MEMBERSHIP RETENTION**

#### 2021/22



78%

TOTAL MEMBERSHIP RETENTION



**84%** 

ACTIVE MEMBERSHIP RETENTION



JUNIOR MEMBERSHIP RETENTION 2022/23



74%

TOTAL MEMBERSHIP RETENTION



**81%** 

ACTIVE MEMBERSHIP RETENTION



76%

JUNIOR MEMBERSHIP RETENTION 2023/24



89%

TOTAL MEMBERSHIP RETENTION



91%

ACTIVE MEMBERSHIP RETENTION



JUNIOR MEMBERSHIP RETENTION