ELLIOTT HEADS



MEMBERSHIP STATISTICS REPORT EOS 2023/24







53
ACTIVE
MEMBERSHIP

251
TOTAL
MEMBERSHIP

86JUNIOR
MEMBERSHIP

Vs. 2023/24 Mid-Season (JAN 2024)



4% Increase



1% Increase



1% Increase

Vs. 2022/23 EOS (MAY 2023)



20% Decrease



17% Decrease



20% Decrease

Note:

Numbers in this report are generated directly from Surfguard;

Active members are taken from the following demographics 13-15 Cadets, 15-18 Youth, Active 18+, Award and Active Reserve members.

TOTAL MEMBERSHIP

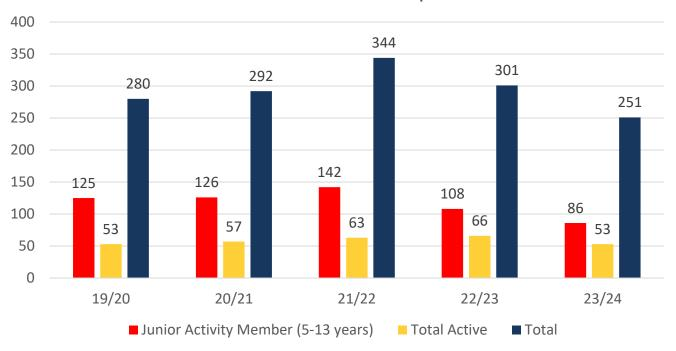
MEMBERSHIP 2019-2024

| | 19/20 | 20/21 | 21/22 | 22/23 | 23/24 |
|-------------------------------------|-------|-------|-------|-------|-------|
| | Total | Total | Total | Total | Total |
| Probationary | 1 | 0 | 0 | 1 | 1 |
| Junior Activity Member (5-13 years) | 125 | 126 | 142 | 108 | 86 |
| Cadet Member (13-15 years) | 12 | 14 | 19 | 18 | 11 |
| Active Junior (15-18 years) | 9 | 11 | 14 | 14 | 17 |
| Active Senior (18years and over) | 31 | 31 | 30 | 34 | 22 |
| Award Member | 1 | 1 | 0 | 0 | 3 |
| Reserve Active | 0 | 0 | 0 | 0 | 0 |
| Long Service | 7 | 6 | 7 | 7 | 5 |
| Past Active | 1 | 2 | 1 | 1 | 4 |
| Associate | 78 | 85 | 110 | 99 | 78 |
| Life Member | 12 | 15 | 16 | 16 | 17 |
| General | 0 | 0 | 0 | 0 | 0 |
| Honorary | 3 | 1 | 5 | 3 | 3 |
| Non Member Participants | 0 | 0 | 0 | 0 | 0 |
| Leave / Restricted | 0 | 0 | 0 | 0 | 4 |
| Total Active | 53 | 57 | 63 | 66 | 53 |
| Total | 280 | 292 | 344 | 301 | 251 |

| | 19/20 | 20/21 | 21/22 | 22/23 | 23/24 |
|-------------------------|-------|-------|-------|-------|-------|
| | Total | Total | Total | Total | Total |
| Under 6 | 17 | 15 | 7 | 10 | 5 |
| Under 7 | 11 | 16 | 15 | 10 | 10 |
| Under 8 | 21 | 17 | 21 | 17 | 4 |
| Under 9 | 14 | 20 | 19 | 16 | 16 |
| Under 10 | 16 | 9 | 21 | 16 | 17 |
| Under 11 | 16 | 15 | 14 | 15 | 12 |
| Under 12 | 14 | 12 | 20 | 10 | 13 |
| Under 13 | 8 | 12 | 13 | 12 | 6 |
| Under 14 | 8 | 10 | 16 | 7 | 9 |
| Junior Activities Total | 125 | 126 | 146 | 113 | 92 |

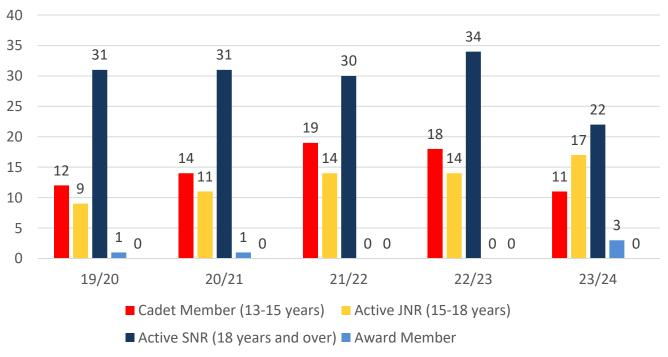
5 YEAR TREND ANALYSIS

Total Membership



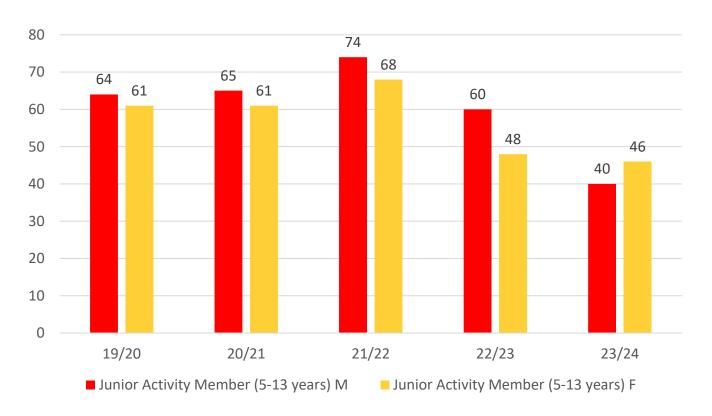
.....

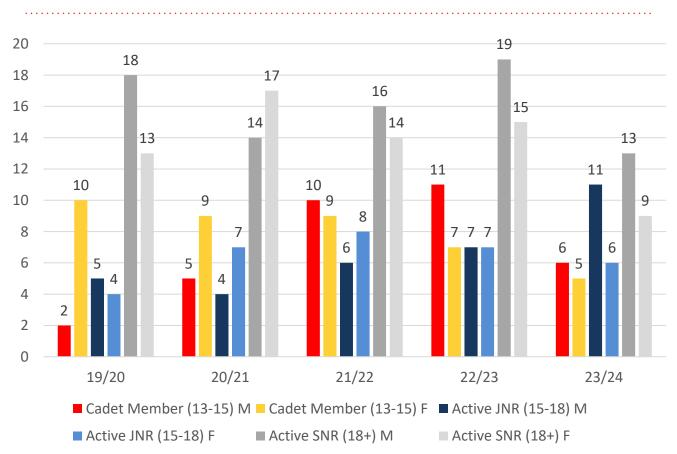
Active Membership



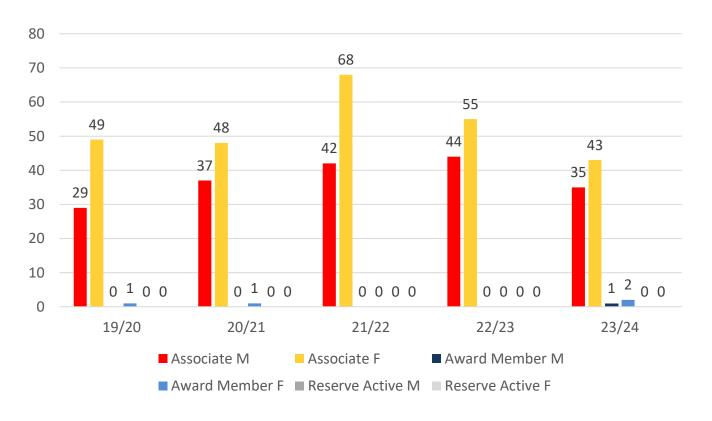
■ Reserve Active

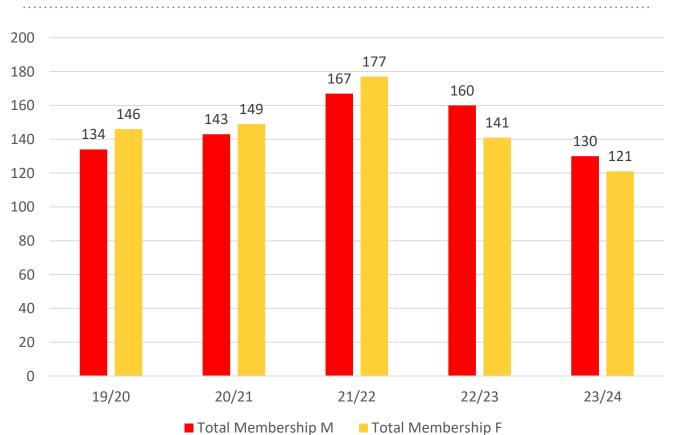
5 YEAR GENDER COMPARISON





5 YEAR GENDER COMPARISON





MEMBERSHIP RETENTION



BRAND NEW MEMBERS



65%

MEMBERSHIP RETENTION



101

MEMBERS LOST FROM THE ORGANISATION

| | | | | ELLIOTT F | HEADS | 2023 | /24 | | | | | | | |
|-------------------------------|-----------------------|-------------|-----------------------------|--|--------------|------------------------|-----|----------------|-----|----------------|------|-------------------------|-----|-----------------|
| | 2022/23 Membership | fro prev | nined om vious son | Transfers between Club Categories | out c | ferred of the ub | | the isation | | d new nbers | from | fers In other ıbs | | 3/24 pership |
| | | No. | % | | No. | % | No. | % | No. | % | No. | % | No. | % |
| Probationary | 1 | 1 | 100 % | 1 | 0 | 0% | 0 | 0% | 1 | 100 % | 0 | 0% | 1 | 0% |
| Junior Activities | 108 | 65 | 60% | 7 | 2 | 2% | 41 | 38% | 25 | 23% | 3 | 3% | 86 | -20% |
| Cadet Member (13-15 years) | I 12 I | 10 | 56% | | 1 | 6% | 7 | 39% | 1 | 6% | 0 | 0% | 11 | -39% |
| Active (15-18 yrs) | 14 | 12 | 86% | | 0 | 0% | 2 | 14% | 1 | 7% | 0 | 0% | 17 | 21% |
| Active (18yrs and over) | 34 | 29 | 85% | 7 | 0 | 0% | 5 | 15% | 0 | 0% | 0 | 0% | 22 | -35% |
| Award Member | 0 | 0 | | | 0 | | 0 | | 0 | | 2 | | 3 | |
| Reserve Active | 0 | 0 | | | 0 | | 0 | | 0 | | 0 | | 0 | |
| Long Service | 7 | 5 | 71% | | 0 | 0% | 2 | 29% | 0 | 0% | 0 | 0% | 5 | -29% |
| Past Active | 1 | 1 | 100 % | | 0 | 0% | 0 | 0% | 0 | 0% | 0 | 0% | 4 | 300 % |
| Associate | 99 | 55 | 56% | | 2 | 2% | 42 | 42% | 21 | 21% | 0 | 0% | 78 | -21% |
| Life Member | 16 | 16 | 100 % | | 0 | 0% | 0 | 0% | 0 | 0% | 0 | 0% | 17 | 6% |
| General | 0 | 0 | | | 0 | | 0 | | 0 | | 0 | | 0 | |
| Honorary | 3 | 1 | 33% | | 0 | 0% | 2 | 67% | 2 | 67% | 0 | 0% | 3 | 0% |
| Non Member Participant | | 0 | | | 0 | | 0 | | 0 | | 0 | | 0 | |
| Leave / Restricted | 0 | 0 | | | 0 | | 0 | | 0 | | 0 | | 4 | |
| Total Active | 66 | 51 | 77% | | 1 | 2% | 14 | 21% | 2 | 3% | 2 | | 53 | -20% |
| Total | 301 | 195 | 65% | | 5 | 2% | 101 | 34% | 51 | 17% | 5 | | 251 | -17% |

^{**} Total Active = Cadet Member (13-15 years), Active (15-18), Active (18yrs and over), Award Member, Reserve Active

MEMBERSHIP RETENTION

| | ELLIOTT HEADS 2023/24 | | | | | | | | | | | |
|----------------|-----------------------|----------|------|------|-------|------|---------|-----|--|--|--|--|
| Active Members | 2022/23 | Retained | | Left | : SLS | Recr | 2023/24 | | | | | |
| | No. | No. | % | No. | % | No. | % | No. | | | | |
| 13-15 Years | 18 | 10 | 56% | 7 | 39% | 2 | 11% | 15 | | | | |
| 16-18 Years | 14 | 12 | 86% | 2 | 14% | 0 | 0% | 12 | | | | |
| 19-25 Years | 9 | 7 | 78% | 2 | 22% | 0 | 0% | 6 | | | | |
| 26-35 Years | 5 | 4 | 80% | 1 | 20% | 0 | 0% | 3 | | | | |
| 36-50 Years | 15 | 13 | 87% | 2 | 13% | 0 | 0% | 13 | | | | |
| 51-70 Years | 5 | 5 | 100% | 0 | 0% | 0 | 0% | 4 | | | | |
| 70+ Years | 0 | 0 | | 0 | | 0 | | 0 | | | | |
| Total | 66 | 51 | 77% | 14 | 21% | 2 | 3% | 53 | | | | |

.....

| ELLIOTT HEADS 2023/24 | | | | | | | | | | | |
|-----------------------|---------|----------|-----|------|-----|------|---------|----|--|--|--|
| Age Group | 2022/23 | Retained | | Left | SLS | Recr | 2023/24 | | | | |
| Under 6 | 10 | | | | | 5 | | 5 | | | |
| Under 7 | 10 | 4 | 40% | 4 | 40% | 5 | 50% | 10 | | | |
| Under 8 | 17 | 2 | 20% | 8 | 80% | 2 | 20% | 4 | | | |
| Under 9 | 16 | 12 | 71% | 5 | 29% | 3 | 18% | 16 | | | |
| Under 10 | 16 | 10 | 63% | 6 | 38% | 6 | 38% | 17 | | | |
| Under 11 | 15 | 10 | 63% | 6 | 38% | 2 | 13% | 12 | | | |
| Under 12 | 10 | 12 | 80% | 3 | 20% | 1 | 7% | 13 | | | |
| Under 13 | 12 | 5 | 50% | 5 | 50% | 1 | 10% | 6 | | | |
| Under 14 | 2 | 9 | 75% | 3 | 25% | 0 | 0% | 3 | | | |
| Transitioned From JA | | 1 | 50% | | | | | | | | |

MEMBERSHIP RETENTION

2021/22

2022/23

2023/24



80%

68%

C

65%

TOTAL MEMBERSHIP RETENTION

TOTAL MEMBERSHIP RETENTION

TOTAL MEMBERSHIP RETENTION



81%

78%

ACTIVE MEMBERSHIP

RETENTION



77%

ACTIVE MEMBERSHIP RETENTION

61%

ACTIVE MEMBERSHIP RETENTION



60%



81%

JUNIOR MEMBERSHIP

RETENTION

JUNIOR MEMBERSHIP RETENTION

JUNIOR MEMBERSHIP RETENTION