COOCHIEMUDLO ISLAND



MEMBERSHIP STATISTICS REPORT EOS 2023/24







28 **ACTIVE MEMBERSHIP** 207

TOTAL MEMBERSHIP



95 **JUNIOR MEMBERSHIP**

Vs. 2023/24 Mid-Season (JAN 2024)



16% Increase



4% Increase



4% Increase

Vs. 2022/23 EOS (MAY 2023)



13% Decrease



14% Increase



14% Increase

Note:

Numbers in this report are generated directly from Surfguard;

Active members are taken from the following demographics 13-15 Cadets, 15-18 Youth, Active 18+, Award and Active Reserve members.

TOTAL MEMBERSHIP

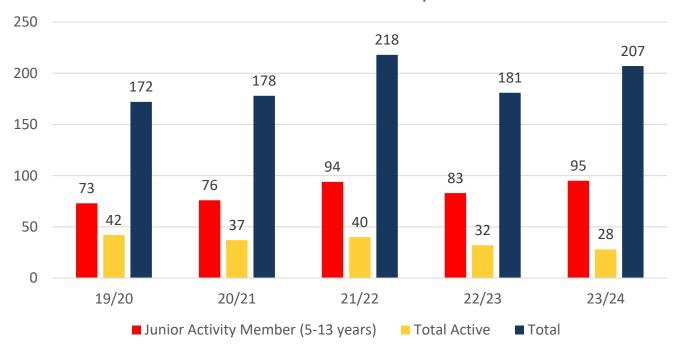
MEMBERSHIP 2019-2024

| | 19/20 | 20/21 | 21/22 | 22/23 | 23/24 |
|-------------------------------------|-------|-------|-------|-------|-------|
| | Total | Total | Total | Total | Total |
| Probationary | 9 | 7 | 13 | 15 | 8 |
| Junior Activity Member (5-13 years) | 73 | 76 | 94 | 83 | 95 |
| Cadet Member (13-15 years) | 11 | 12 | 14 | 8 | 6 |
| Active Junior (15-18 years) | 10 | 9 | 10 | 4 | 6 |
| Active Senior (18years and over) | 18 | 14 | 13 | 16 | 10 |
| Award Member | 3 | 2 | 3 | 4 | 6 |
| Reserve Active | 0 | 0 | 0 | 0 | 0 |
| Long Service | 1 | 1 | 2 | 2 | 1 |
| Past Active | 1 | 0 | 0 | 0 | 0 |
| Associate | 38 | 50 | 63 | 43 | 70 |
| Life Member | 7 | 7 | 5 | 5 | 4 |
| General | 1 | 0 | 1 | 1 | 0 |
| Honorary | 0 | 0 | 0 | 0 | 0 |
| Non Member Participants | 0 | 0 | 0 | 0 | 0 |
| Leave / Restricted | 0 | 0 | 0 | 0 | 1 |
| Total Active | 42 | 37 | 40 | 32 | 28 |
| Total | 172 | 178 | 218 | 181 | 207 |

| | 19/20 | 20/21 | 21/22 | 22/23 | 23/24 |
|-------------------------|-------|-------|-------|-------|-------|
| | Total | Total | Total | Total | Total |
| Under 6 | 8 | 8 | 20 | 8 | 10 |
| Under 7 | 7 | 7 | 14 | 21 | 14 |
| Under 8 | 14 | 15 | 14 | 13 | 18 |
| Under 9 | 8 | 16 | 18 | 13 | 15 |
| Under 10 | 9 | 7 | 15 | 14 | 10 |
| Under 11 | 12 | 8 | 11 | 10 | 14 |
| Under 12 | 8 | 6 | 5 | 4 | 11 |
| Under 13 | 5 | 8 | 2 | 4 | 4 |
| Under 14 | 2 | 1 | 9 | 0 | 5 |
| Junior Activities Total | 73 | 76 | 108 | 87 | 101 |

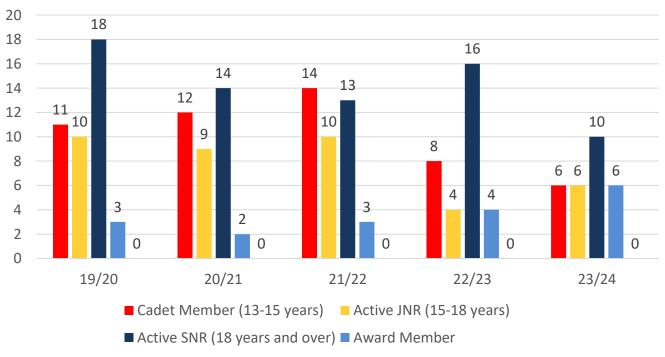
5 YEAR TREND ANALYSIS

Total Membership



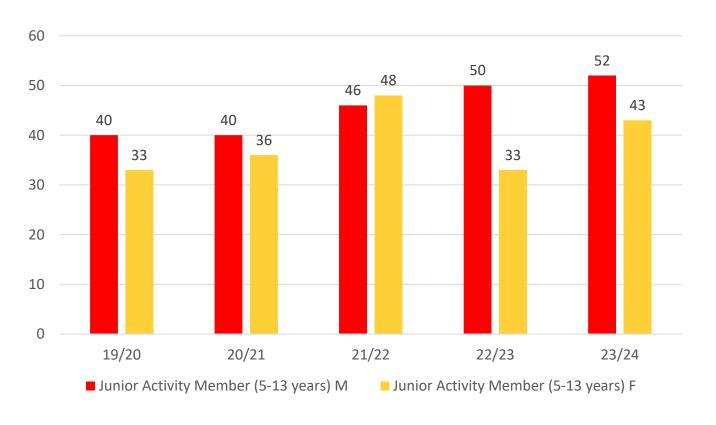
.....

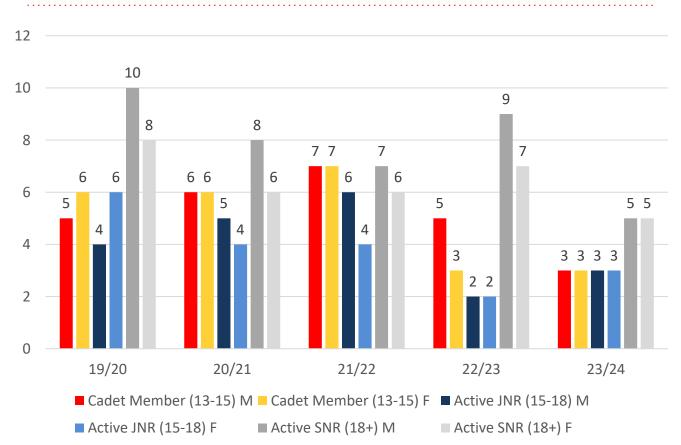
Active Membership



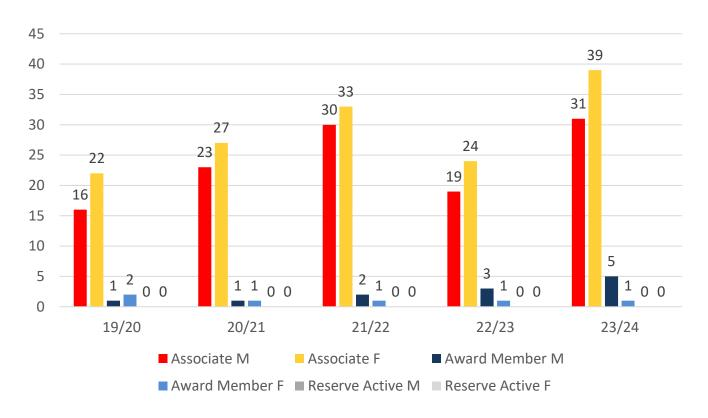
■ Reserve Active

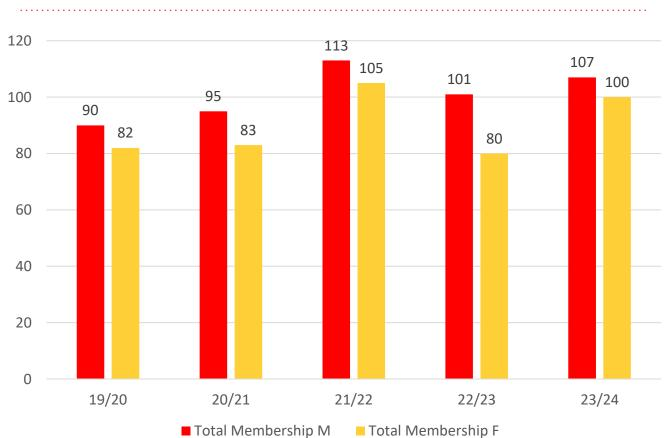
5 YEAR GENDER COMPARISON





5 YEAR GENDER COMPARISON





MEMBERSHIP RETENTION



BRAND NEW MEMBERS



68%

MEMBERSHIP RETENTION



55

MEMBERS LOST FROM THE ORGANISATION

| | | | CO | OCHIEMUD | LO ISL | AND 2 | 2023/ | 24 | | | | | | |
|-------------------------------|-----------------------|--|----------|--|-----------------------------|-------|-----------------------|----------|-------------------|-----|-------------------------------|-----|-----------------------|---------------|
| | 2022/23 Membership | Retained from previous season | | Transfers between Club Categories | Transferred out of the club | | Left the organisation | | Brand new members | | Transfers In from other clubs | | 2023/24 Membership | |
| | | No. | % | | No. | % | No. | % | No. | % | No. | % | No. | % |
| Probationary | 15 | 9 | 60% | 6 | 0 | 0% | 6 | 40% | 5 | 33% | 0 | 0% | 8 | -47% |
| Junior Activities | 83 | 54 | 65% | | 1 | 1% | 28 | 34% | 39 | 47% | 0 | 0% | 95 | 14% |
| Cadet Member (13-15 years) | | 5 | 63% | 2 | 0 | 0% | 3 | 38% | 3 | 38% | 0 | 0% | 6 | -25% |
| Active (15-18 yrs) | 4 | 1 | 25% | | 0 | 0% | 3 | 75% | 1 | 25% | 1 | 25% | 6 | 50% |
| Active (18yrs and over) | 16 | 10 | 63% | 2 | 1 | 6% | 5 | 31% | 1 | 6% | 1 | 6% | 10 | -38% |
| Award Member | 4 | 4 | 100 % | | 0 | 0% | 0 | 0% | 0 | 0% | 0 | 0% | 6 | 50% |
| Reserve Active | 0 | 0 | | | 0 | | 0 | | 0 | | 0 | | 0 | |
| Long Service | 2 | 1 | 50% | | 1 | 50% | 0 | 0% | 0 | 0% | 0 | 0% | 1 | -50% |
| Past Active | 0 | 0 | | | 0 | | 0 | | 0 | | 0 | | 0 | |
| Associate | 43 | 34 | 79% | | 0 | 0% | 9 | 21% | 33 | 77% | 0 | 0% | 70 | 63% |
| Life Member | 5 | 5 | 100 % | 1 | 0 | 0% | 0 | 0% | 0 | 0% | 0 | 0% | 4 | -20% |
| General | 1 | 0 | 0% | | 0 | 0% | 1 | 100 % | 0 | 0% | 0 | 0% | 0 | - 100 % |
| Honorary | 0 | 0 | | | 0 | | 0 | | 0 | | 0 | | 0 | |
| Non Member Participant | | 0 | | | 0 | | 0 | | 0 | | 0 | | 0 | |
| Leave / Restricted | 0 | 0 | | | 0 | | 0 | | 0 | | 0 | | 1 | |
| Total Active | 32 | 20 | 63% | | 1 | 3% | 11 | 34% | 5 | 16% | 2 | | 28 | -13% |
| Total | 181 | 123 | 68% | | 3 | 2% | 55 | 30% | 82 | 45% | 2 | | 207 | 14% |

^{**} Total Active = Cadet Member (13-15 years), Active (15-18), Active (18yrs and over), Award Member, Reserve Active

MEMBERSHIP RETENTION

| | COOCHIEMUDLO ISLAND 2023/24 | | | | | | | | | | | |
|----------------|-----------------------------|------|------|------|-------|------|---------|-----|--|--|--|--|
| Active Members | 2022/23 | Reta | ined | Left | : SLS | Recr | 2023/24 | | | | | |
| | No. | No. | % | No. | % | No. | % | No. | | | | |
| 13-15 Years | 8 | 5 | 63% | 3 | 38% | 3 | 38% | 6 | | | | |
| 16-18 Years | 4 | 1 | 25% | 3 | 75% | 1 | 25% | 5 | | | | |
| 19-25 Years | 13 | 8 | 62% | 5 | 38% | 1 | 8% | 9 | | | | |
| 26-35 Years | 1 | 1 | 100% | 0 | 0% | 0 | 0% | 3 | | | | |
| 36-50 Years | 2 | 1 | 50% | 0 | 0% | 0 | 0% | 1 | | | | |
| 51-70 Years | 4 | 4 | 100% | 0 | 0% | 0 | 0% | 4 | | | | |
| 70+ Years | 0 | 0 | | 0 | | 0 | | 0 | | | | |
| Total | 32 | 20 | 63% | 11 | 34% | 5 | 16% | 28 | | | | |

.....

| COOCHIEMUDLO ISLAND 2023/24 | | | | | | | | | | | |
|-----------------------------|---------|----------|-----|------|-----|------|---------|----|--|--|--|
| Age Group | 2022/23 | Retained | | Left | SLS | Recr | 2023/24 | | | | |
| Under 6 | 8 | | | | | 9 | | 9 | | | |
| Under 7 | 20 | 4 | 50% | 3 | 38% | 10 | 125% | 14 | | | |
| Under 8 | 12 | 12 | 60% | 8 | 40% | 5 | 25% | 18 | | | |
| Under 9 | 13 | 9 | 75% | 3 | 25% | 5 | 42% | 14 | | | |
| Under 10 | 13 | 8 | 62% | 5 | 38% | 2 | 15% | 10 | | | |
| Under 11 | 9 | 9 | 69% | 4 | 31% | 3 | 23% | 13 | | | |
| Under 12 | 4 | 8 | 89% | 1 | 11% | 2 | 22% | 11 | | | |
| Under 13 | 4 | 2 | 50% | 2 | 50% | 2 | 50% | 4 | | | |
| Under 14 | 0 | 2 | 50% | 2 | 50% | 1 | 25% | 2 | | | |
| Transitioned From JA | | 0 | | | | | | | | | |

MEMBERSHIP RETENTION

2021/22

2022/23

2023/24



61%

51%

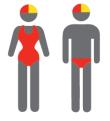
C

68%

TOTAL MEMBERSHIP RETENTION

TOTAL MEMBERSHIP RETENTION

TOTAL MEMBERSHIP RETENTION



73%

68%

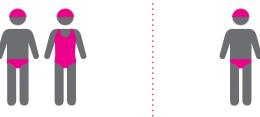
ACTIVE MEMBERSHIP

RETENTION



63%

ACTIVE MEMBERSHIP RETENTION



45%

ACTIVE MEMBERSHIP RETENTION



65%

JUNIOR MEMBERSHIP RETENTION

63%

JUNIOR MEMBERSHIP RETENTION

JUNIOR MEMBERSHIP RETENTION